
Composite Door



Traditional Doors

Contemporary Doors




Why Choose an **Xtreme** Composite Door?

Composite doors offer the look and feel of a timber door without any of the inherent problems, such as cracking, bowing or twisting.

They have a high-density foam core which offers excellent strength and thermal performance, and a durable Glass Reinforced Plastic (GRP) skin to protect from the elements. GRP is the same materials that is used to make the hull of lifeboats - demonstrating just how tough it really is!

And unlike timber, composite doors are incredibly low maintenance - an occasional wipe over with a damp cloth will restore it to it's original finish.



Key to Glazing Icons

- These doors are our Triple Glazed options.
- Obscure glass choice not required.
- These require obscure patterned backing glass. See 'Textured Glass Options' on page 34.

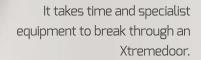
All images portrayed in this brochure should not be reproduced without specific written permission from the manufacturer. Images, designs and colours are for illustrative purposes only and are only as accurate as the printing process allows.

Rosewood and Light Oak are available both sides. The wood effect finishes on the door and outer frame differ slightly due to the nature of different materials involved.

All information within this brochure is provided for guidance only and is given in good faith, but without warranty or guarantee of any kind, whether implied or expressed. Our policy is to continually improve products, therefore methods, materials and changes of specification may be made from time to time without prior notice.



Even the Police Struggle to Force Entry Through an **Xtremedoor!**



of hurglars D break in through

That's because an Xtremedoor has a rigid polymer subframe, a high density CFC-free polyurethane foam core, impact-resistant GRP skin, a five point locking system and an anti-snap, bump, pick and drill cylinder fitted with a guard for ultimate security.

> Don't just take our word for it the XtremeDoor has PAS 24 2016 Enhanced Security accreditation and Secured by Design endorsement, so you can rest assured your home is safe.

CE

Secured by Design



Thermal Performance

Composite doors are much more thermally efficient than either timber or PVC, and our doors are manufactured to the highest quality standards, making them more thermally efficient by design.

The warm foam core allows the door to have a significantly better 'U' value than traditional timber doors, PVC skinned timber doors and steel doors, and our entire range meets with the requirements of the current Building Regulations.

There are various upgrades to glass options which increase the thermal performance of the door. The combination should keep your home warmer and could help reduce your energy bills.





U-Value from 1.6W/m²K

A classic design with two simple glass panels. Suitable for any modern or traditional style of property.





Our Murano design is a truly modern decorative glass option and is available in Black, Blue, Green and Red to complement or contrast with the door colour







Door Colour: Anthracite Grey Decorative Glass: Bohemia





Door Colour: Black Decorative Glass: Murano Black




Our Fusion glass is available in either blue or green tile options and the choice of zinc or brass caming



.

Door Colour: Duck Egg Blue Decorative Glass: Toledo





Door Colour: Black Decorative Glass: Etch Border



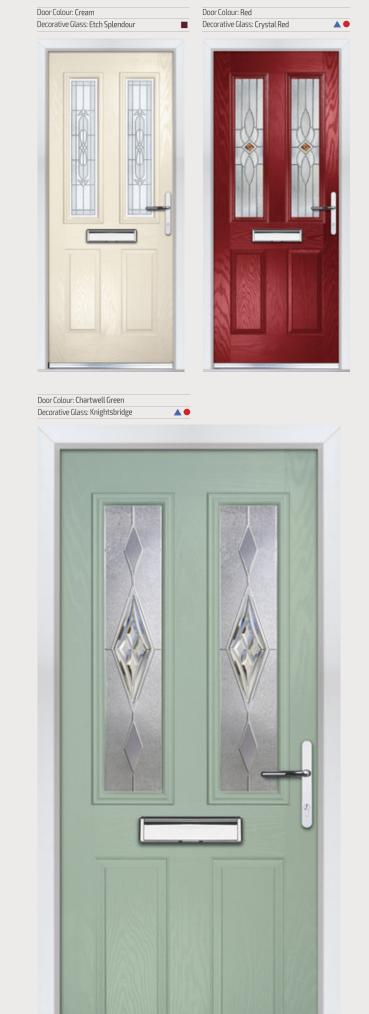




Door Colour: Moondust Decorative Glass: Elderton



•





Door Colour: Slate Decorative Glass: Kara Zinc Also Available in Brass



Cambridge & Windsor

U-Value from 1.6W/m²K

Door Colour: Light Oak | Decorative Glass: Elderton ●


With its arched or raked panel tops, the Cambridge or Windsor will most certainly, add a touch of distinction to properties of any age.



Cambridge



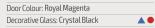
Windsor









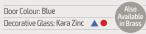








Door Colour: Rosewood







Georgian One

U-Value from 1.3W/m²K

Featuring a distinctive semi-circular glazing panel, this door is ideal for the street-front property or town house.





Door Colour: Chartwell Green

Decorative Glass: Prism (only available in Chartwell Green)





Door Colour: Slate

Decorative Glass: Etch Border



Door Colour: Blue



Door Colour: Anthracite Grey Decorative Glass: Murano Black Door Colour: Rosewood Decorative Glass: Crystal Red



Georgian Three

U-Value from 1.6W/m²K

The stately design of this 3-panel door echoes the classic architecture of the Regency period.







)ecora	tive Glass	: Georgi	an Bar	
T				-1)
Ľ	1			

Door Colour: Duck Egg Blue Decorative Glass: Silvaner



Door Colour: Black Decorative Glass: Etch Border.









Door Colour: Anthracite Grey Decorative Glass: Rhea



Door Colour: Blue Decorative Glass: Diamond Classic



Edwardian Two & Four

U-Value from 1.3W/m²K



A stylish, traditional door offering varying degrees of privacy to street-front properties or those with shared access.



Edwardian Two



Edwardian Four



Solid Option

Door Colour: Anthracite Grey Decorative Glass: Rhea





Door Colour: Black Decorative Glass: Murano Black



Decorative Class: Crystal Red

Door Colour: Red

Door Colour: Moondust Decorative Glass: Diamond Classic



Door Colour: Blue Decorative Glass: Etch Border.





U-Value from 1.6W/m²K



The Victorian features a large single glass panel to allow plenty of light into those spacious turn-of-the century hallways.



Victorian



Cottage Half Glazed





Door Colour: Anthracite Grey	
Decorative Glass: Etch Splendour	





Door Colour: Chartwell Green Decorative Glass: Etch Border.



Door Colour: Duck Egg Blue Decorative Glass: Rhea





Door Colour: White Decorative Glass: Enclosed Venetian Blind





U-Value from 1.6W/m²K

Another design which allows plenty of light into reception rooms or directly into a kitchen.



Door Colour: Rosewood Decorative Glass: Mosel



Door Colour: Green Decorative Glass: Mirambello



Door Colour: Royal Magenta Decorative Glass: Royal Sparkle



Door Colour: Black Decorative Glass: Murano Black





9

With its American style, large glazed feature panel, the Regal door is proving

Extended Lead Time



to be just as popular here in the UK as it is 'over the pond'.





Door Colour: Slate | Decorative Glass: Simplicity Zinc 🔺 🔴 12000 1.5



U-Value from 1.2W/m²K







Reminiscent of the door styles of the 1930's, the Tudor door is also available as a solid door

option as well

as a glazed version.

Extended Lead Time



Tudor



Solid Option

Tuuoi

Decorative Glass: Reflections	•











Door Colour: Moondust Decorative Glass: Etch Border.



Cottage One

U-Value from 1.2W/m²K





Unlike other 'cottage' doors in the market, our cottage door has a unique 'offset etched' detailing and comes in two glazing styles.



Cottage One



Cottage Diamond



Cottage Solid

Door Colour: Green	
Decorative Glass: Murano Green	





Door Colour: Black Decorative Glass: Bullion



Door Colour: Anthracite Grey	
Decorative Glass: Rhea	



Door Colour: Light Oak

Decorative Glass: Silvaner


Door Colour: Duck Egg Blue Decorative Glass: Gavalas



Farmhouse Square

This design is a take on the classic cottage style door and will suit those looking for a rural look.

U-Value from 1.3W/m²K





Farmhouse Square is available with Clear, Satin and Stippolyte glazing options only!

Door Colour: **Moondust** Decorative Glass: Stippolyte Only



Door Colour: Royal Magenta Decorative Glass: **Satin**



Door Colour: **Chartwell Green** Decorative Glass: **Georgian Bar**




Available in: White, Chartwell Green, Black and Anthracite Grey Foil Finishes









Farmhouse One

U-Value from 1.3W/m²K

Farmhouse One is a simple design that will bring out the countryside look in your property.







Cottage Four

U-Value from 1.4W/m²K







The Cottage Four is a very popular contemporary door design with the choice of lock, centred or hinge side glazing positions.



Glazed Lock Side as Standard



Glazed Centre by Request



Glazed Hinge Side by Request

Decorative Glass: Crystal Black	





Door Colour: Blue Decorative Glass: Etch Border



Door Colour: Anthracite Grey Decorative Glass: Satin



Door Colour: Light Oak


Decorative Glass: Glazed

Door Colour: Slate
Decorative Glass: Diamond Classic





A bold and contemporary design with a subtle Art Deco influence





Door Colour: Moondust Decorative Glass: Diamond Classic

45-

 Door Colour: Rosewood

 ▲●
 Decorative Glass: Glazed




Door Colour: Chartwell Green Decorative Glass: Etch Border





Stuart

A simple design with a single offset or central glazed panel providing a contemporary and modern statement.




Jacobean

U-Value from 1.4W/m²K

The inline slim glazing details on the Jacobean door is inspired by the contemporary European door look.







Door Colour: Green	
Decorative Glass: Silvaner	









Door Colour: Moondust Decorative Glass: Rhea





Door Colour: Anthracite Gey Decorative Glass: Glazed





U-Value from 1.2W/m²K





With its contemporary linear etched detailing, the Verona is a stunning door available with Extended Lead Time glazing detail or

as a solid door.



Glazed Lock Side as Standard



Glazed Hinge Side by Request



Solid Option





Door Colour: Anthracite Grey Shown as a Solid Door option



Door Colour: Moondust Decorative Glass: Reflections





Door Colour: French Blue Decorative Glass: Etch Border



Georgian Two

U-Value from 1.4W/m²K

Affording a little more light, the two semi-circular panels create a modern distinctive style door.



Door Colour: Anthracite Grey Decorative Glass: Gavalas



Door Colour: Blue Decorative Glass: Diamond Classic







Door Colour: Chartwell Green Decorative Glass: Georgian Bar



Door Furniture

Add the finishing touches to your XtremeDoor with our wide range of door furniture including: letterplates and spyholes, as well as decorative urns/slimline urns. There's also a selection of finishes to choose from to enhance the colour and style of your XtremeDoor.

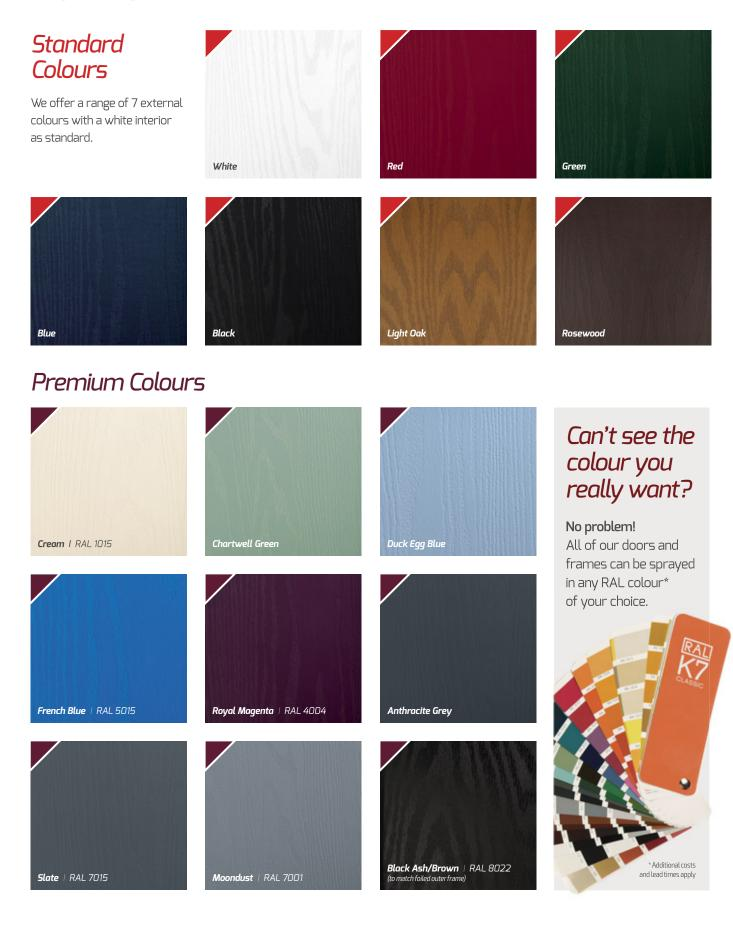


Long

Handles

Door Colour Options

Doors are supplied with white internal colour as standard, however coloured both sides is available on request. RAL numbers are for reference only. Different materials will give different shade variations when painted with the same RAL. Foiled frames and door slabs may appear slightly different due to the nature of the materials and light reflecting from them.



Composite Sidelights

For homes with larger openings, we offer a range of sidelight options to complement your door.



Colour Foiled Frames

Frames can be supplied coloured both sides on request. Frames can also be sprayed to any RAL number on request.



with White Interior

Anthracite Grey RAL7016 with White Interior



Rosewood with Matching Interior




with Matching Interior

Rosewood with White Interior

Slate



Black Ash/Brown* with White Interio



As with our doors, the frames can be painted in any RAL colour* of your choice with either a smooth or foiled finish.

Textured Glass Options

There are lots of textured glass options to choose from, helping you maintain privacy in your home.



Taffeta'

with White Interior * The foiled Black Ash/Brown frame may appear lighter than the black door in direct sunlight

Sycamore * Glass names are the trademark of Pilkington plc. Images are copyright of Pilkington plc. and reproduced by courtesy.



Satin

